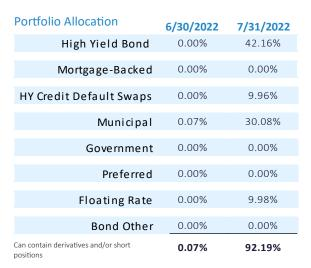
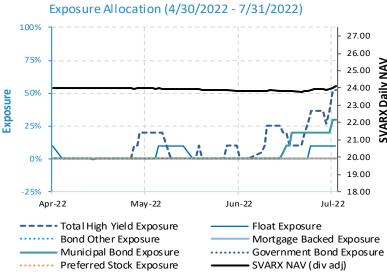


The Spectrum Low Volatility Fund Update

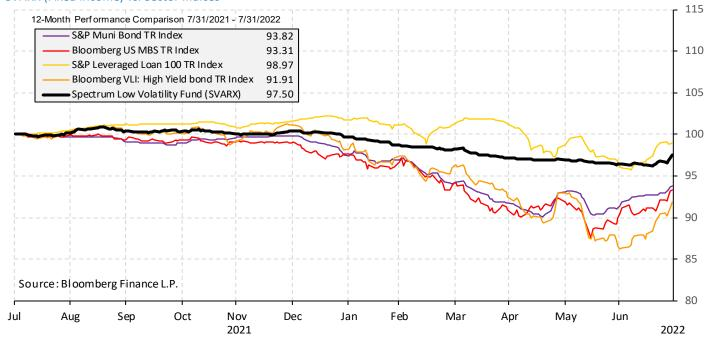
Fund Commentary

July opened strongly across asset classes, sustaining an upward bias throughout the month, a first for the year 2022 as risk reward imbalances posed opportunities. Allocations were rapidly increased within the fund, particularly focused within high yield and municipal areas. As the month-long rally persisted, additional positions were added judiciously. While it is still unknown as to whether or not the "bottom" has been seen, there are often tradable rallies in bear markets that can yield profits when monitored.





SVARX (Fixed Income) vs. Sector Indices



The chart above shows how the Fund performed against related sector indices for the past 12 months. The Fund focuses on domestic fixed income and credit markets, but can invest globally when prudent. The management team navigates the various bond classes and their specific characteristics. Various bond classes tend to move in different directions from each other, as some tend to perform better when there is economic growth while other classes perform better during times of heightened instability. The Fund's holdings and exposure can shift on a daily basis allowing it to be nimble. Spectrum's core philosophy is to achieve competitive returns without sacrificing the goal of risk management.

Monthly Strategy Focus

Annualized total return performance

As of 7/31/2022	SVARX	S&P/LSTA U.S. Leveraged Loan 100 TR Index	50/50 Bloomberg VLI: HY/ S&P Leveraged Loan
MTD	1.13%	3.07%	4.85%
YTD	-2.94%	-2.58%	-5.86%
As of 6/30/2022			
Qtr	-1.89%	-5.30%	-7.89%
1 Year	-3.37%	-4.21%	-8.89%
3 Years	7.99%	1.41%	0.38%
5 Years	6.65%	2.42%	1.99%
Since Inception	6.82%	2.63%	2.78%

Inception Date: 12/16/2013; Expense Ratio 3.02%

Annual performance at net asset value (all distributions reinvested)

	2014	2015	2016	2017	2018	2019	2020	2021
SVARX	2.41%	1.08%	16.45%	8.26%	-0.99%	9.42%	24.10%	4.10%
S&P/LSTA U.S. Leveraged Loan 100 TR Index	0.99%	-2.75%	10.87%	3.30%	-0.59%	10.65%	2.84%	3.54%
50/50 Bloomberg VLYHI/S&P Leveraged Loa	1.55%	-4.01%	13.76%	5.06%	-1.58%	12.97%	4.36%	4.02%

The performance data quoted represents past performance. Past performance does not guarantee future results. Investment return and principal value will fluctuate, so that shares, when redeemed, may by worth more or less than their original cost. Current performance may be lower or higher than the performance data quoted and assumes the reimbursement of any dividend and/or capital gains distributions. To obtain performance data current to most recent month-end, please call toll free 1-888-572-8868.

All performance data are sourced from Bloomberg Finance L.P.

Consider these risks before investing: Bond risk, derivatives risk, emerging market risk, foreign investment risk, equity risk, inverse ETF risk, junk bond risk, leverage risk, management risk, market risk, mutual fund and ETF risk, short position risk, small and medium capitalization risk, and turnover risk. There is no guarantee the fund will achieve its investment objective. You can lose money by investing in the fund. Please carefully review the prospectus for detailed information about these risks.

Bloomberg US MBS Mortgage Backed Securities (MBS) Index tracks agency mortgage backed pass-through securities (both fixed-rate and hybrid ARM) guaranteed by Ginnie Mae (GNMA), Fannie Mae (FNMA), and Freddie Mac (FHLMC). The Index is constructed by grouping individual TBA-deliverable MBS pools into aggregate or generics based on program, coupon and vintage.

Bloomberg U.S. Municipal Index covers the USD-denominated long-term tax exempt bond market. The index has four main sectors: state and local general obligation bonds, revenue bonds, insured bonds and pre-refunded bonds.

S&P/LSTA U.S. Leveraged Loan 100 TR Index: This benchmark tracks the investable senior loan market and consists of the 100 largest loan facilities that meet all eligibility requirements using a rule-based set of criteria. Data reflects last business day for end of period.

Bloomberg US High Yield Very Liquid TR Index: This benchmark includes publicly issued U.S. dollar denominated non-investment grade, fixed-rate taxable corporate bonds that have a remaining maturity of at least one year, regardless of optionality. The bonds are rated high yield (Ba1/BB+/BB+ or below) using the middle rating of Moody's, S&P, and Fitch, respectively (before July 1, 2005, the lower of Moody's and S&P was used). Included issues consist of only the three largest bonds from each issuer that has a minimum amount outstanding of \$500 million or more (face value) and less than five years from issue date.

50/50 Bloomberg VLI HY/S&P Leveraged Loan Index: This benchmark gives 50% weight to the Barclays VLI HY Index and 50% weight to the S&P Leveraged Loan Index. Bloomberg VLI HY benchmark includes publicly issued U.S. dollar denominated non- investment grade, fixed-rate taxable corporate bonds that have a remaining maturity of at least one year, regardless of optionality. The bonds are rated high-yield (Ba1/BB+/BB+ or below) using the middle rating of Moody's, S&P, and Fitch, respectively (before July 1, 2005, the lower of Moody's and S&P was used). Included issues consist of only the three largest bonds from each issuer that have a minimum amount outstanding of \$500 million or more (face value) and less than five years from issue date. S&P Leveraged Loan Index is designed to reflect the performance of the largest facilities in the leveraged loan market.

Request a prospectus or a summary prospectus from your financial representative or by calling Ultimus Fund Solutions, LLC. at 855-582-8006 or access www. thespectrumfunds.com. These prospectuses include investment objectives, risks, fees, expenses, and other information that you should read and consider carefully before investing.

Advisors Preferred, LLC serves as Advisor to The Spectrum Funds distributed by Ceros Financial Services, Inc. (Member FINRA/SIPC). Advisors Preferred is a commonly held affiliate of Ceros. Ceros Financial Services has no affiliation with Spectrum Financial, Inc. who is the sub-advisor of The Spectrum Funds. Gemini Fund Services serves as transfer agent to the Fund and is not affiliated with the advisor, subadvisor or distributor.

Date of first use: 8/3/2022 Review Code: SVF072022